

# 1¼" O.D. heavy duty stainless steel grab bar with concealed mounting:

#### **Product Materials**

FLANGES: 3<sup>1</sup>/<sub>8</sub>" dia. 13 gauge stainless steel.

**ESCUTCHEONS:** 22 gauge stainless steel. One-piece drawn construction with exposed surfaces in architectural satin finish. Snap over flanges to conceal mounting screws.

**TUBING:** 1¼" 0.D. 18 gauge stainless steel, seamless construction with exposed surfaces in architectural satin finish. Bent ends of tubing pass thru the flanges and are welded for maximum strength. Intermediate supports are contour cut and joined by welding to form an integral part of the grab bar. All welds ground and polished to blend. Mandrel bending process maintains uniform bar diameter. Return provides 1½" standard safety clearance between wall and bar.

#### Strength

When properly mounted, all Bradley heavy duty grab bar systems meet or exceed the requirements of ANSI Standard A117.1, the ADA and ABA Accessibility Guidelines for Buildings and Facilities (ADAAG), and the Uniform Federal Accessibility Standard (UFAS). Select dimensions of configurations are 3rd party tested to support up to 900 pounds. See configurations on following page. All other 832 grab bars outside of these parameters are rated to support up to 250 pounds. Wall must be reinforced in the area of the grab bar in order to support the load it is intended to support.

## **Guide Specification**

Grab bar shall be fabricated of satin finish stainless steel with concealed mounting flanges in sizes and configurations as indicated. Install with Bradley Mounting Kits as indicated.

#### Installation

For instructions on installation, warnings and maintenance, please visit www.bradleycorp.com.

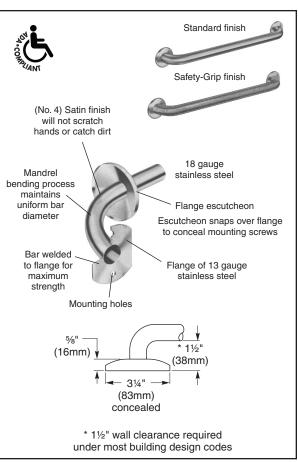
# 🔄 ADA Compliant

Consult local and national accessibility codes for proper installation guidelines.

Conformity and compliance to local and national codes is the responsibility of the installer.

## **Optional Features**

Features		Suffix
	Safety-grip finish	-2
	High-polish finish	-4
	Safety grip with high-polished finish	-7



# Bradex® Models

Configuration Number	Shipping Data			
	Cu. Ft.	Wt. Lbs.		
001-18"	0.14	2		
001-24"	0.14	2		
001-36"	0.15	3		
001-42"	0.15	4		
001-48"	0.25	4		
055**	1.15	4		
NOTE: These units must ship via common carrier. <b>Bradex</b> <sup>®</sup> only in safety grip. ** 055 24" x 24" with 120° Angle Standard Dimension.				

Orders composed of products indicated as **Bradex**<sup>®</sup> will be available to ship in three days after receipt of order at the factory. There is no pricing penalty for this service from Bradley.

Page 1 of 2 1/17/2019 This information is subject to change without notice. Bradley\_GrabBar\_832 © 2019 Bradley P.O. Box 309, Menomonee Falls, WI 53052-0309 800 BRADLEY (800 272 3539) +1 262 251 6000 bradleycorp.com



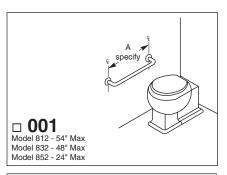
### **Configuration Information**

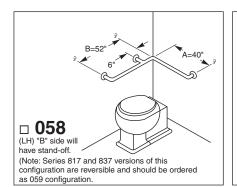
	OD	1-1/4"
	900	
Configuration Number	Grab Bar Length	832 Series
001-12	12"	Х
001-18	18"	Х
001-24	24"	Х
001-36	36"	Х
001-48	48"	Х
059/058	up to 42" x 54"	Х
057	30" x 30"	Х

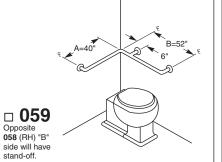
A WARNING Only models/configurations listed on this page have been rated for use up to 900 pounds. Please see Grab Bar Configurations on bradleycorp.com for all other available configurations.

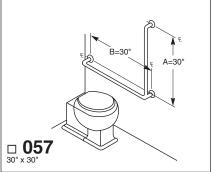
Bradex® Item - Standard Finish

Bradex<sup>®</sup> Item - Standard Finish or Safety Grip Finish (-2)









Orders composed of products indicated as **Bradex**<sup>®</sup> will be available to ship in three days after receipt of order at the factory. There is no pricing penalty for this service from Bradley.

Page 2 of 2 1/17/2019 This information is subject to change without notice. Bradley\_GrabBar\_832 © 2019 Bradley P.O. Box 309, Menomonee Falls, WI 53052-0309 800 BRADLEY (800 272 3539) +1 262 251 6000 bradleycorp.com